Loyalitas Kreativitas

P-ISSN 2722-2101, E-ISSN 2722-4201

Program Studi Ekonomi Manajemen Universitas Pamulang Jurnal LOKABMAS Kreatif Vol.05,No.01.Juli 2024Hal.56-62

Email:jurnalkreatif.manajemen@gmail.com

Management Graduates: A Tracer Study from Universitas XXX Risza Putri Elburdah

risza01022@unpam.ac.id universitas pamulang

Abtrack

Tracer Study merupakan suatu penelitian yang dapat memberikan informasi yang berguna untuk mengevaluasi hasil pendidikan tinggi dan selanjutnya dapat digunakan untuk meningkatkan dan menjamin mutu pendidikan tinggi. Penelitian ini menggunakan pendekatan penelitian kuantitatif dengan jenis penelitian survei. Populasi penelitian adalah lulusan Jurusan Manajemen yang lulus pada tahun 2019 dan 2020. Sampel yang digunakan adalah sampling jenuh, dimana seluruh populasi merupakan anggota sampel. Hasil penelitian dianalisis menggunakan statistik deskriptif dan digali informasi tentang lulusan termasuk jumlah lulusan. Meliputi siapa saja lulusannya, status kepegawaian lulusan, waktu tunggu lulusan, cakupan tempat kerja lulusan. Hasil penelitian menunjukkan bahwa lulusan Manajemen mampu bertahan sebagai karyawan swasta. Horizontal Alignment mencapai 90% yang berarti sebagian besar lulusan program studi manajemen telah bekerja pada bidang yang relevan dengan latar belakang studinya.

Kata Kunci: Tracer Study

Abstrack

Tracer Study is a research that can provide useful information for evaluating the results of higher education and can then be used to improve and guarantee the quality of higher education. This research uses a quantitative research approach with a survey research type. The research population is Management Department graduates who graduated in 2019 and 2020. The sample used is saturated sampling, where the entire population is sample members. The research results were analyzed using descriptive statistics and information about graduates was extracted including the number of graduates. Includes who the graduates are, employment status of graduates, waiting time for graduates, coverage of graduates' workplaces. The research results show that Management graduates are able to survive as private sector employees. Horizontal Alignment reaches 90%, which means that most management study program graduates have worked in fields relevant to their study background.

Keyword: Tracer Study

INTRODUCTION

Organizing tracer study in the Management Study Program is to identify graduate competencies (knowledge and skills). Apart from that, to find out the relevance of the study program curriculum to the desires of the job market. The specific aim is to be able to map the alignment of Management Study Program graduates horizontally and vertically. Tracer Study is a graduate tracing study conducted on graduates two years after graduating. The Tracer Study aims to determine educational

achievements in the form of transition from university to the world of work, scientific outcomes, namely self-assessment of mastery and acquisition of competencies, educational processes in the form of evaluation of the learning process, and their contribution. Higher education institutions towards the acquisition of competencies and educational input in the form of extracting further information (Laguador, 2013; Sadiet al., 2019; Rennyet al., 2013; it is necessary to carry out a tracer study because it requires input from graduates to improve the education system

Kreativitas

P-ISSN 2722-2101, E-ISSN 2722-4201

Program Studi Ekonomi Manajemen Universitas Pamulang Jurnal LOKABMAS Kreatif Vol.05,No.01.Juli 2024Hal.56-62

Email:jurnalkreatif.manajemen@gmail.com

and management. As Gines mentioned, tracer study is an assessment tool to measure relevance between universities. employment (Gines, 2014). Tracer Study or tracing study, often referred to as an alumni survey or "follow up" survey, is a study of alumni of higher education providing institutions. This research study is useful for finding out how much higher education alumni are able to take part in development according to the relevance of their education. Tracer Study is an approach that allows higher education institutions to obtain information about deficiencies that may occur in the educational process and learning methods and can be the basis for planning activities for future improvements (Hermawan, 2016). Management department is a that strives to improve the quality of education on an ongoing basis continuously. To enhance the quality of learning, Management department evaluates the condition of the department, one of which is by conducting a Tracer Study. Tracer Study is needed to determine the distribution of graduatesand the contribution of graduatesin the community(Roganand Reynolds, 2016; Ocholla, 2011; Hazaymeh, 2015). Through questionnaire developed by the Indonesia Ministry Educationand Culture and adapted by Universitas XXX, it will be illustrated how the actual condition of graduatesis today. The results of the Tracer Study can be used for various purposes of the Department of Management, starting from filling out accreditation forms, developing curriculum to developing extracurricular activities in the Department of Management. Through this urgency, the Tracer Study should be managed optimally because the produced has a significantimpact improving the quality of education in the Department of Management. It is also an effort to develop the curriculum so that graduates will have the competency required by the company and industry. According to Arifin and Muzid (2018) as well as Brits and Steyn (2019), a career center can help improve the readiness and ability of alumni to compete in the job market. The center also carries out

tracer study activities and develops students based on the level of the scientific field and the requirements of the industry.

RESEARCH METHOD

This research is descriptive research with a quantitative approach. Descriptive research aims to reveal a problem or situation as it is and reveals existing facts, although sometimes interpretation or analysis is given. The results of this research focus on describing the actual situation of the object under study. Quantitative research must use numbers, from data collection, data interpretation, to displaying results. Descriptive and quantitative analysis describes a symptom, phenomenon, opinion or opinions carefully and systematically. In this study, researchers want to reveal graduate data related to employment after graduation, time to get a job since the year of graduation, the relevance of the job to the field of Management, as well as the competencies and skills that graduates have to apply in industry (horizontal alignment and vertical alignment).

Participants

The study population comprises of graduates who completed their studies in 2020, belonging to homogeneous groups of students who graduated together. Specifically, the sample used for this research consists of Management Department graduates who graduated in 2020, with a total of 1687 graduates. The sample is considered to be saturated as the research aims to explore graduate data related to careers. Saturated sampling is a technique where all the members of the population are included in the sample. This technique has been used by several researchers in tracer studies, such as Syafiq (2016), Rusman (2012), and ITB Team (2014). Therefore, the total sample size for this study is 1687 graduates.

Instrument and Procedures

Kreativitas

P-ISSN 2722-2101, E-ISSN 2722-4201

Program Studi Ekonomi Manajemen Universitas Pamulang Jurnal LOKABMAS Kreatif Vol.05,No.01.Juli 2024Hal.56-62 Email:jurnalkreatif.manajemen@gmail.com

Table 1. Respondents who filled out the questionnaire & Respon

N 0	Gra dua tion Yea r	Tot al Gr adu ate d	Fille d out the ques tion nair e	not fille d out the ques tion nair e	R es po n R at e
1	202	168	943		56 %

The study utilized a mixed questionnaire approach consisting of both open-ended and closed-ended questions to collect data. The questionnaire was the primary data collection technique. Data collection techniques include: questionnaire. The document used is a data document for alumni who graduated in 2020. All data collected through questionnaires was descriptive analyzed using percentage analysis techniques. The data that has been collected is then described and then conclusions are drawn about each component based on predetermined criteria.

The research process followed the steps below:

- 1. A tracer study questionnaire was developed by revising the previous format.
- 2. The questionnaire was discussed with the department for socialization and feedback.
- 3. The questionnaire was disseminated to alumni and users either manually or electronically. The manual method involved direct contact with alumni and users to fill out the questionnaire either on the website or on a printed version. The electronic method involved disseminating the questionnaire through social media or email to be filled out by the alumni themselves.
- 4. The data was tabulated, analyzed, and presented.
- 5. Finally, a report was written based on the results of the tracer study.

RESULTS AND DISCUSSION Results

The study was conducted between August and December 2021, with a sample size of 943 graduates. All graduates were contacted to participate in the study, as they had to use a special account to access the questionnaire. To register for a Tracer Study account, graduates were required to provide their name, student identification number, and active email. The study found that out of the total 1687 graduates, only 943 filled out questionnaire. This means that 744 graduates did not participate in the Tracer Study. The following are Table 1, which contain these details.

1. Respon Rate

Response rate is the result of dividing the number of respondents by the population. The response rate for the Management program is 56%. This indicates that almost 50% of the respondents completed the questionnaire that was distributed.

2. Waiting period before starting work
The Tracer Study Management 2020
not only offers insights into the job
search process for graduates but also
sheds light on the time it takes for
graduates to secure their first job.
Based on the data presented in Figure
1, it can be inferred that management
graduates typically secure their first
jobs within six months of graduating
from college.

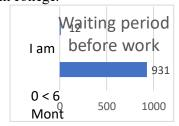


Figure 1. Waiting Period before work
Based on the figure, it is known that
931 graduates have worked, with the
waiting time to get a job being less
than 6 months. The total number of
graduates who have not worked is 12
people.

Kreativitas

P-ISSN 2722-2101, E-ISSN 2722-4201

Program Studi Ekonomi Manajemen Universitas Pamulang Jurnal LOKABMAS Kreatif Vol.05,No.01.Juli 2024Hal.56-62 Email:jurnalkreatif.manajemen@gmail.com

3. Income

The income of management graduates varies greatly. Figure 2 illustrates the income range of management graduates. Out of 943 respondents, 113 graduates received salaries exceeding 5 million rupiah and 830 graduates received salaries ranging from 1-5 million rupiah.

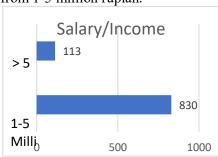


Figure 2. Waiting Period

before work

4. Work Place

There are various types of workplaces where you can work, and they are not limited to just companies. You can also choose to work for organizations, foundations, or non-governmental organizations. The differences between these types of workplaces are based on the goals they aim to achieve. Typically, companies seek maximum profits, while government agencies prioritize public services, and organizations generally focus on social activities. From figure 3, 869 graduates work in private Company, it means over 80 % from all graduate year 2020.

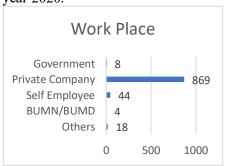


Figure 3. Waiting Period before work

5. Horizontal Alignment

Horizontal Alignment is the relevance between the alumni's field of work and the graduate's field of knowledge question. Most management graduates have worked in fields relevant to their study background, 90% stated that their current work is closely related to the study program they studied while studying. However, there were still 21 alumni who said they were not close enough, and 7 people said they were not close at all.




Figure 4. Horizontal

Alignment

6. Vertical Alignment

Vertical Alignment is the alignment between the level of education and the minimum level of education that is a requirement for a job. As many as 89% or around 777 management graduates work in positions that should be occupied by people with the same education. Meanwhile, 99 other people stated that their current work should be done by people with a level of education one level higher than them, there were only 22 people who stated that they were doing work that should be done by people with a level of education lower than them.

Loyalitas Kreativitas

P-ISSN 2722-2101, E-ISSN 2722-4201 Program Studi Ekonomi Manajemen Universitas Pamulang Jurnal LOKABMAS Kreatif Vol.05,No.01.Juli 2024Hal.56-62 Email:jurnalkreatif.manajemen@gmail.com

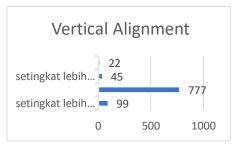


Figure 5. Vertical Alignment

Discussions

Based on the study tracer results, more than 95% of graduates have worked and have a waiting time of 0-6 months. This shows that on average graduates have a very short waiting time. This can happen because the graduates already had jobs before they graduated. There are more than 90% of graduates who have a high suitability between their field of work and Management science. The suitability shown means that the Bachelor of Education Management curriculum can transfer Management science values in accordance with the expected graduate profile. As expected, Management can offer graduate profiles that combine high-level knowledge and skills that are continuously adapted to meet the needs of the world of work. Graduates of the Management Department can meet the expected learning outcomes, proven by their field of work in Management science. As is known, learning achievement can be seen as the result of the entire learning process; it has been taken by students while studying in certain study programs. The relevance of work to the knowledge possessed can greatly influence scientific development, individual competence development of graduates. Relevance is also a goal expected from graduates. Ocholla (2011) also stated that graduates need to plan their careers while studying so that they have good and scientifically relevant jobs. Job relevance is one of the main goals in learning achievement. The results of the Tracer Study will serve as a fundamental reference for developing and implementing policies to enhance the quality of education in the Management Department by adapting and restructuring the curriculum. This is an essential step towards anticipating and adapting to the changing needs of the industrial world. The findings of the study will provide an insight into the condition of graduates, their status, and their current activities. This information will be useful in improving the education system (Sharma, 2014). Tracer studies also indirectly help universities in making continuous improvement efforts on a regular basis.

Conclusions

According to the research results, the Management Tracer Study was conducted and showed that the majority of graduates were employed. Both horizontal and vertical alignments showed a percentage above 90%, indicating that graduates had mastered the expected competencies in the Management Department. Most Management graduates were employed in private companies, but they had limited contributions to the international workforce due inadequate to their and communication networking Therefore, Management should establish international programs to assist graduates in contributing more widely, particularly in the global job market. Tracer studies also help universities to make continuous improvements. The findings of the tracer study can be utilized to enhance the quality of education in terms of the curriculum, its implementation, and the development of educational facilities and infrastructure.

REFERENCES

Gunartin, G., Wahyu, I., Hermawati, R., Handayani, R., Pasaribu, V. L., Sunarsi, D., ... & Maddinsyah, A. (2021, January). The Effect of Motivation, Leadership, and Job Satisfaction Toward Employee's Performance in the Directorate General of Immigration of the Central Office of Jakarta. In *Proceedings of the 1st International Conference on Economics Engineering and Social Science, InCEESS 2020, 17-18 July, Bekasi, Indonesia.*

Krisnaldy, K., Pasaribu, V. L. D., & Senen, S. (2019). Pengaruh budaya organisasi,

Kreativitas

P-ISSN 2722-2101, E-ISSN 2722-4201

Program Studi Ekonomi Manajemen Universitas Pamulang Jurnal LOKABMAS Kreatif Vol.05,No.01.Juli 2024Hal.56-62 Email:jurnalkreatif.manajemen@gmail.com

lingkungan kerja dan iklim organisasi terhadap motivasi pegawai serta dampaknya terhadap kepuasan kerja. *Jurnal Semarak*, 2(2), 164-183.

Krisnaldy, K., Pasaribu, V. L. D., & Batubara, A. S. (2020). Analisis Pengaruh Kedisiplinan Terhadap Performa Pegawai Kelurahan Rempoa, Kota Tangerang Selatan. *Jurnal Mandiri: Ilmu Pengetahuan, Seni, Dan Teknologi*, 4(2), 131-138.

Nurdjati, I., & Pasaribu, V. L. D. (2022). Pengaruh Motivasi dan Disiplin Kerja Terhaadap Kinerja Pegawai PT Bank Negara Indonesia Divisi Perencanaan Strategis di Jakarta Pusat. *Jurnal Disrupsi Bisnis*, 5(2), 151-156.

Syukri, A., Krisnaldy, K., & Pasaribu, V. L. D. (2021). Pengaruh Kompensasi Dan Lingkungan Kerja Terhadap Kinerja Pegawai. *Jurnal Semarak*, 4(3), 1-13.

Pasaribu, V. L. D., Krisnaldy, K., & Warasto, H. N. (2020). Pengaruh Gaya Kepemimpinan, Disiplin Kerja Dan Kompensasi Terhadap Kinerja Pegawai (Studi kasus kelurahan Pisangan Ciputat). *Jurnal Disrupsi Bisnis*, *3*(1), 96-114.

Pasaribu, V. L. D., & Krisnaldy, K. (2018). Analisis Kepuasan Jama'ah pada Kinerja Dewan Kemakmuran Masjid Al-Hidayah Periode Tahun 2017. *KREATIF: Jurnal Ilmiah Prodi Manajemen Universitas Pamulang*, 6(4), 41-51.

Putra, B. A., & Pasaribu, V. L. D. (2022). Pengaruh Gaya Kepemimpinan dan Lingkungan Kerja Terhadap Kinerja Karyawan pada PT. Tumbakmas Niagasakti. *Jurnal Pendidikan Tambusai*, 6(1), 3993-3999.

Pasaribu, V. L. D., & Yanuarso, B. P. (2021). Pengaruh stres kerja dan disiplin kerja terhadap Kinerja karyawan pada PT. Multritran Abadi Srengseng Jakarta Barat periode 2018. Jurnal Sekretari Universitas Pamulang, 8(1), 60-72.

Pasaribu, V. L. D. Krisnaldy (2020). Pengaruh Gaya Kepemimpinan, Disiplin Kerja dan Kompensasi Terhadap Hasil Kinerja Karyawan Kelurahan Pisangan Ciputat. In *Prosiding Seminar Nasional*.

Pasaribu, V. L. D., & Krisnaldy, H. N. W. PENGARUH GAYA KEPEMIMPINAN, DISIPLIN KERJA DAN KOMPENSASI TERHADAP KINERJA PEGAWAI.

Andari, Shelly. 2021. Educational Management Graduates: A Tracer Study from Universitas Negeri Surabaya, Indonesia. Universitas Surabaya

Arifin, M., & Muzid, S. (2018). Analisa Tracer Studi Pada Universitas XYZ. Jurnal DISPROTEK, 9(2), 69–73.

Hermawan MA. 2016. Tracer Study Alumni Study Program Management of Islamic Education, Faculty of Tarbiyah and Teacher Training, IAIN Purwokerto. IAIN Purwokerto

Laguador, J.M. (2013). Tracer study of bs computer engineering graduates of lyceum of the Philippines university. IJMIE, 3(8), 387-401

Ocholla, M. S. D. N. (2011). A tracer study of LIS graduates at the University of Zululand, 2000-2009. *Sabinet: African Journal*, 29(2), 89-113.

Sharma, D. (2014). Position of JMC Graduates: A tracer study. *Janapriya Journal of Interdisciplinary Studies*, *3*(1), 23-33. https://doi.org/10.3126/jjis.v3i0.17894

Syafiq, A. (2016). *Metodologi dan manajemen tracer study*. Penerbit Raja grafindo Persada: Jakarta. Tim ITB. (2014). *Report tracer study ITB 2014-2007*. ITB Career Center: Bandung.